#### Technical data sheet for

# **BENCH TOPS 900mm**

BT8900-CB, BT8900-LS, BT8900-RB



BT8900-CB



- Heavy-duty construction
- 3 models of base unit
- 1 model of refrigerated base with two GN 1/1 drawers
- Stainless steel exterior
- Easy clean
- Fully modular

## **Series Options**

- Standard splashback models

BTL - Low back models

BTB - Bold vitreous enamel colour front finish on standard splashback models

BTLB - Bold vitreous enamel colour front finish on low back models

#### **Overall Construction**

#### WORK BENCH

- 3.5mm thick compound work surface
- 1.5mm 304 stainless steel top2.0mm galvanised steel backing
- Welded 1.5mm stainless steel bull nose
- Splashback and side panels 1.2mm stainless steel

#### CABINET BASE (SUPPLIED AS -CB MODEL)

- · Modular for suite matched finish
- Double skin 0.9mm stainless steel interior and exterior
- GN 1/14 position racking kit
- 63mm dia. heavy-duty 1.2mm stainless steel legs with adjustable feet

#### LEG STAND (SUPPLIED AS -LS MODEL)

- · Modular for suite matched finish
- 63mm dia. heavy-duty 1.2mm stainless steel legs with adjustable feet
- Framed stand shelf with 0.9mm stainless steel finish
- Quick assembly design (no tools required)

#### REFRIGERATED BASE (SUPPLIED AS -RB MODEL)

- Self contained suite matched modular base
- Ventilated system with R134a refrigerant
- -2° to + 8°C temperature (Tropical Climate rated)
- Two GN 1/1 drawers
- 100mm deep pan capacity
- Heavy-duty European telescopic drawer guides
- · Magnetic drawer gaskets (replaceable without tools)
- 50mm fully foamed CFC free insulation
- · 304 stainless steel exterior and interior
- · Anti-corrosion treated evaporator
- No condensate drain required
- 63mm dia. heavy-duty 1.2mm 304 stainless steel legs with adjustable feet
- · Condensing unit removable through front of unit for service
- · Easy clean interior
- Digital control electronic thermostat
- Automatic defrost
- · Automatic evaporation of defrost water
- -2° to +8°C temperature range

### Technical data sheet for

# **BENCH TOPS 900mm**



### **Specifications**

#### DIMENSIONS

All models Width 900mm Depth 805mm Height 915mm Incl. splashback 1130mm Incl. low back 972mm

#### **NETT WEIGHT**

Cabinet Base models

**Leg Stand models** 70kg

Refrigerated Base models 116kg

#### PACKING DATA

#### Cabinet Base models

1.02m3, 153kg Width 945mm Depth 870mm Height 1260mm

Leg Stand models 0.54m3, 120kg Width 945mm Depth 870mm Height 665mm

#### Refrigerated Base models

1.02m3, 181kg Width 945mm Depth 870mm Height 1260mm

#### REFRIGERATED BASE

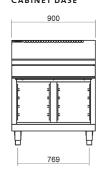
**Type** Ventilated system Refrigerant R134a (160grams) Climate classification tropical Electrical connection 220-240Vac, 50Hz, 1.8A, 1P+N+E 3 pin 10A plug cordset fitted

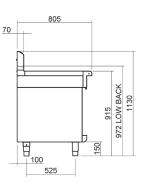
#### **OPTIONS AT EXTRA COST**

Castors Plinth mounting

#### BT8900-CB, BTL8900-CB

#### CABINET BASE

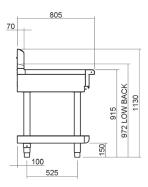




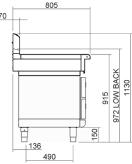
#### BT8900-LS, BTL8900-LS

#### LEG STAND

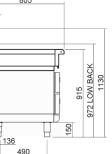




#### BT8900-RB, BTL8900-RB REFRIGERATED BASE



# 70



## **MOFFRT**

#### moffat.com.au moffat.co.nz

Australia moffat.com.au

#### Moffat Pty Limited

Victoria/Tasmania 740 Springvale Road Mulgrave, Victoria 3170 Telephone +613-9518 3888 Facsimile +613-9518 3833 vsales@moffat.com.au

New South Wales Telephone +612-8833 4111 nswsales@moffat.com.au

South Australia Telephone +613-9518 3888 vsales@moffat.com.au

Queensland Telephone +617-3630 8600 gldsales@moffat.com.au

Western Australia Telephone +618-9413 2400 wasales@moffat.com.au

#### New Zealand moffat.co.nz Moffat Limited

Rolleston 45 Illinois Drive Izone Business Hub Rolleston 7675 Telephone +64 3-983 6600 Facsimile +64 3-983 6660 sales@moffat.co.nz

Auckland Telephone +64 9-574 3150 sales@moffat.co.nz





#### BT8900



769

In line with policy to continually develop and improve its products, Moffat Limited reserves the right to change specifications and design without notice.

© Copyright Moffat Ltd AN.W8.01.2020