Technical data sheet for



BENCH TOPS 900mm WITH SALAMANDER SUPPORT

BT8900S-CB, BT8900S-LS, BT8900S-RB



BT8900S-CB

- Heavy-duty construction
- 3 models of base unit
- 1 model of refrigerated base with two GN 1/1 drawers
- Stainless steel exterior
- Easy clean
- Fully modular

Series Options

BT - Standard splashback models

BTL - Low back models

BTB - Bold vitreous enamel colour front finish on standard splashback models

BTLB - Bold vitreous enamel colour front finish on low back models

Overall Construction

WORK BENCH

- 3.5mm thick compound work surface
- 1.5mm 304 stainless steel top
- 2.0mm galvanised steel backing
- Welded 1.5mm stainless steel bull nose
- Splashback and side panels 1.2mm stainless steel

CABINET BASE (SUPPLIED AS -CB MODEL)

- Modular for suite matched finish
- Double skin 0.9mm stainless steel interior and exterior
- GN 1/1 4 position racking kit
- 63mm dia. heavy-duty 1.2mm stainless steel legs with adjustable feet

LEG STAND (SUPPLIED AS -LS MODEL)

- Modular for suite matched finish
- 63mm dia. heavy-duty 1.2mm stainless steel legs with adjustable feet
- Framed stand shelf with 0.9mm stainless steel finish
- Quick assembly design (no tools required)

REFRIGERATED BASE (SUPPLIED AS -RB MODEL)

- Self contained suite matched modular base
- Ventilated system with R134a refrigerant
- -2° to +8°C temperature (Tropical Climate rated)
- Two GN 1/1 drawers
- 100mm deep pan capacity
- · Heavy-duty European telescopic drawer guides
- Magnetic drawer gaskets (replaceable without tools)
- 50mm fully foamed CFC free insulation
- 304 stainless steel exterior and interior
- · Anti-corrosion treated evaporator
- No condensate drain required
- 63mm dia. heavy-duty 1.2mm 304 stainless steel legs with adjustable feet
- Condensing unit removable through front of unit for service
- Easy clean interior
- Digital control electronic thermostat
- Automatic defrost
- Automatic evaporation of defrost water
- -2° to +8°C temperature range



BENCH TOPS 900mm WITH SALAMANDER SUPPORT

Specifications

DIMENSIONS

All models Width 900mm Depth 805mm Height 915mm Incl. splashback 1130mm Incl. low back 972mm

NETT WEIGHT

Cabinet Base models

Leg Stand models 75kg

Refrigerated Base models

PACKING DATA

Cabinet Base models

1.02m3, 158kg Width 945mm Depth 870mm Height 1260mm

Leg Stand models

0.54m3, 120kg Width 945mm Depth 870mm Height 665mm

Refrigerated Base models 1.02m3, 186kg Width 945mm Depth 870mm Height 1260mm

REFRIGERATED BASE

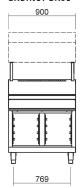
Type Ventilated system Refrigerant R134a (160grams) Climate classification T – tropical **Electrical connection** 220-240Vac, 50Hz, 1.8A, 1P+N+E 3 pin 10A plug cordset fitted

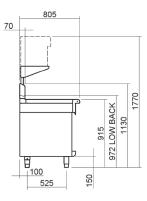
OPTIONS AT EXTRA COST

Castors Plinth mounting

BT8900S-CB, BTL8900S-CB

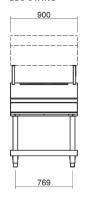
CABINET BASE

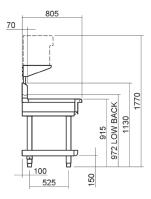




BT8900S-LS, BTL8900S-LS

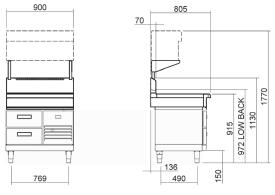
LEG STAND





BT8900S-RB, BTL8900S-RB

REFRIGERATED BASE



BT8900S



MOFFRT

moffat.com.au moffat.co.nz

Australia moffat.com.au

Moffat Pty Limited

Victoria/Tasmania 740 Springvale Road Mulgrave, Victoria 3170 Telephone +613-9518 3888 Facsimile +613-9518 3833 vsales@moffat.com.au

New South Wales Telephone +612-8833 4111 nswsales@moffat.com.au

South Australia Telephone +613-9518 3888 vsales@moffat.com.au

Queensland Telephone +617-3630 8600 gldsales@moffat.com.au

Western Australia Telephone +618-9413 2400 wasales@moffat.com.au

New Zealand moffat.co.nz Moffat Limited

Rolleston 45 Illinois Drive Izone Business Hub Rolleston 7675 Telephone +64 3-983 6600 Facsimile +64 3-983 6660 sales@moffat.co.nz

Auckland Telephone +64 9-574 3150 sales@moffat.co.nz





In line with policy to continually develop and improve its products, Moffat Limited reserves the right to change specifications and design without notice.

© Copyright Moffat Ltd AN.W8.01.2020

