# GOGRF9 tower counter series chilled

Download or contact us on COSSIGA.COM

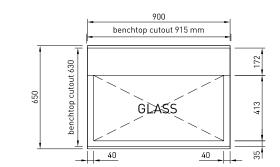
### GOGRF9

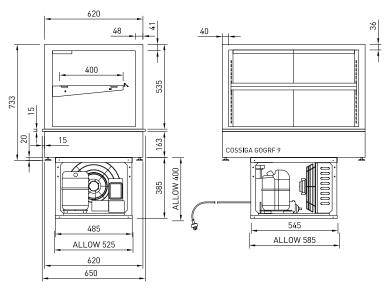


## **PRODUCT FEATURES**

- Double glazed, condensation free, glass on glass construction
- Sliding double glazed rear doors argon filled
- Deck forced refrigeration
- Double glazed with painted edges
- Adjustable glass shelf (additional shelf available)
- Ticket strips on shelf and deck
- Under shelf and canopy LED lights
- Integral condenser, self evaporating

Maximum shelf load weight 15kg spread evenly





#### **CABINET DIMENSIONS & SPECIFICATIONS**

Prior to installation see, installation guidelines, ventilation requirements and drainage options documents

AutoCAD R Revit

MODEL	CABINET		CABINET		CABINET		SHELVING	OPERATING TEMP	SHELF	BASE TRAY	TOTAL FOOD	DISPLAY M <sup>2</sup>	INTERNAL VOLUME M <sup>3</sup>	FREQUENCY	REFRIGERANT	FRIGERANT POWER		CONNECTION ELECTRICAL POWER CORD 2200MM		VOLTAGE	PACKED FOR SHIPPING		
	LENGTH [MM]	DEPTH [MM]	HEIGHT [MM]																LENGTH [MM]	DEPTH [MM]	HEIGHT [MM]		
GOGRF9	900	650	733	142	1 + BASE	3-9	790 X 430	750 X 410	72	0.64	0.45	50/60 HZ	R290	1.10	4.6	3 PIN PLUG	3 PIN PLUG	220- 240V	1000	750	1255	149	

# GOGRF12 tower counter series chilled

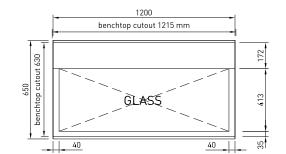
### GOGRF12



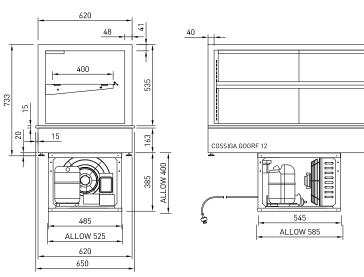
## **PRODUCT FEATURES**

- Double glazed, condensation free, glass on glass construction
- Sliding double glazed rear doors argon filled
- Deck forced refrigeration
- Double glazed with painted edges
- Adjustable glass shelf (additional shelf available)
- Ticket strips on shelf and deck
- Under shelf and canopy LED lights
- Integral condenser, self evaporating

Maximum shelf load weight 15kg spread evenly



Download or contact us on COSSIGA.COM



#### **CABINET DIMENSIONS & SPECIFICATIONS**

Prior to installation see, installation guidelines, ventilation requirements and drainage options documents

AutoCAD R Revit

MODEL	CABINET			SHELVING	SHELVING	OPERATING TEMP	SHELF	BASE TRAY	TOTAL FOOD	DISPLAY M <sup>2</sup>	INTERNAL VOLUME M <sup>3</sup>	FREQUENCY	REFRIGERANT	GERANT POW		CONNECTION ELECTRICAL POWER CORD 2200MM		VOLTAGE	PACKED FOR SHIPPING			
	LENGTH [MM]	DEPTH [MM]	HEIGHT [MM]																LENGTH [MM]	DEPTH [MM]	HEIGHT [MM]	
GOGRF12	1200	650	733	170	1 + BASE	3-9	1090 X 430	1050 X 410	99	0.89	0.60	50/60 HZ	R290	1.10	4.7	3 PIN PLUG	3 PIN PLUG	220- 240V	1300	750	1255	177

# GOGRF15 TOWER COUNTER SERIES CHILLED

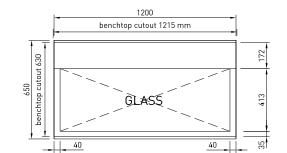
### GOGRF15



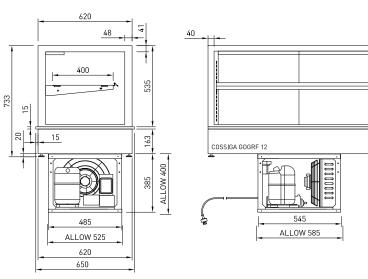
## **PRODUCT FEATURES**

- Double glazed, condensation free, glass on glass construction
- Sliding double glazed rear doors argon filled
- Deck forced refrigeration
- Double glazed with painted edges
- Adjustable glass shelf (additional shelf available)
- Ticket strips on shelf and deck
- Under shelf and canopy LED lights
- Integral condenser, self evaporating

Maximum shelf load weight 15kg spread evenly



Download or contact us on COSSIGA.COM



#### **CABINET DIMENSIONS & SPECIFICATIONS**

Prior to installation see, installation guidelines, ventilation requirements and drainage options documents

AutoCAD R Revit

MODEL	CABINET		CABINET		SHELVING			INTERNAL VOLUME M <sup>3</sup>	FREQUENCY	REFRIGERANT	POWER		CONNECTION ELECTRICAL POWER CORD 2200MM		VOLTAGE	PACKED FOR SHIPPING						
	LENGTH [MM]	DEPTH [MM]	HEIGHT [MM]																LENGTH [MM]	DEPTH [MM]	HEIGHT [MM]	
GOGRF15	1500	650	733	195	1 + BASE	3-9	1390 X 430	1350 X 410	126	1.130	0.75	50/60 HZ	R290	1.11	4.8	3 PIN PLUG	3 PIN PLUG	220- 240V	1600	750	1255	202