WMBCF320C



CATEGORY

BLAST CHILLER/FREEZERS

RANGE

Blast Chiller Roll In 900mm

UNIT

CHILLER/FREEZER

TYPE

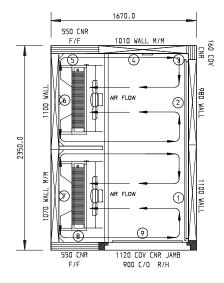
REMOTE

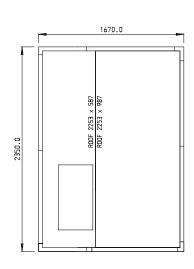
DOORS

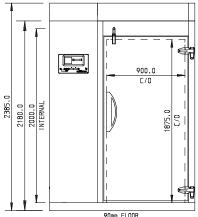
1











SPECIFICATIONS	S	
CAPACITY - CHILLING/FREEZING PER 90/240 MIN CYCLE #		320 kg
CAPACITY 2/1 COMBI TROLLEY	BLAST CHILLER/FREEZER	2
DIMENSIONS BLAST FREEZER WXDXH	BLAST CHILLER/FREEZER	1670 W x 2350 D x 2385 H
WEIGHT UNPACKED (KG)		650 kg
DOOR TYPE		SD (Solid Door)
FINISH (INTERIOR AND EXTERIOR)		SS (Stainless Steel)
ELECTRICAL		
POWER SUPPLY - 3 PHASE*		20 amp
FRIDGE MODELS	BLAST RUNNING AMPS	7.7
GAS TYPE		
REFRIGERANT		R404a
REFRIGERATION	N WATTAGES FOR REMOTE UNITS	
CHILLER/FREEZER		25.7kW @ -15°C SST
*Digot Chiller/Freezore are r	rated for 415 v 50 Hz Thron Phase	

^{*}Blast Chiller/Freezers are rated for 415 v 50 Hz Three Phase.

^{**}All Freezer and Chiller/Freezer models are supplied with additional 90mm floor

[#] Based on Blast chilling of 50 mm max depth of uncovered dense food such as mashed potato. Times will vary depending on the container and food types as well as the thermal conductivity of the food.