P500 Pass Through Dishwasher

Technical Specifications



P500

High volume, simple to use, water mark certification dishwashers, suitable for straight-through or corner sited operations.

Classeq's range of digital Pass-through dishwashers (also known as hood types) are perfectly suited to any busy kitchen and are capable of cleaning up to 720 plates per hour. With a 39 litre wash tank, running costs are kept to a minimum and features such as continuous hood clean and removable wash arms ensure that they are easy to clean.

All machines have simple to use digital controls, an LCD display to show wash and rinse tank temperatures and select cycle programs, plus are fully Water Board compliant. Drain pumps are fitted as standard, chemical pumps and water softeners are available as an optional extra.



Warewashing made simple:



UK Manufactured

Our machines are Made in Britain (Staffordshire).



Three Wash Programs

1.5, 3 and 5 minutes



User Friendly

We've maximised our user experience through, two simple button controls.



Water Mark Certification



Liquid Crystal Display

A new and improved LCD display screen.

Machine Features:

500mm x 500mm	Standard Built-in chemical pumps	Removable	High volume
basket		basket guides	Dishwasher
Dual wash filter system	Temperature interlock - guarantees hot rinse	Continuous Hood Clean System	

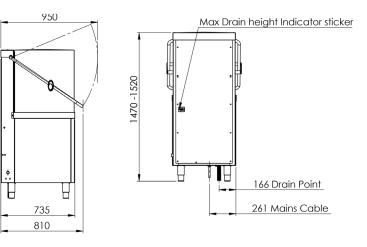
P500

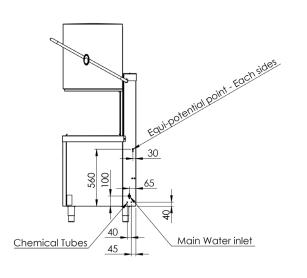
Dimensions		
Width	630mm	
Depth	720mm	
<u> </u>		
Height - Hood Open	1940-1990mm	
Height - Hood Closed	1470-1520mm	
Maximum clear entry height	440mm	
Water inlet height floor level	265-315mm	
Drain height floor level	0-700mm	
Drain size	Ø40mm	
Rack size	500mm ²	
Hydraulic specifications		
Water supply connection	3/4"	
Required water pressure	2.0 bar	
Required water flow rate	11Ltrs/min 4Ltrs/min (WS)	
Electrical specifications		
Operating voltage Standard	380-415AC/50/3N	
Operating voltage Optional	220-240AC/50/1N	
Amps required - 1 Phase Water fed @ optional	40°C - 15 amp	
Amps required - 3 Phase Water fed @	40°C - 20 amp	
Rinse boiler heating 380-415AC/50/3N 220-240AC/50/1N	6.00kW 6.00kW	
Total Connected Load 380-415AC/50/3N 220-240AC/50/1N	6.68kW 6.68kW	
Performance		
Theoretical maximum racks/hour	40	
Max no. of plates per rack	18	
Cycle Times (mins)	1.5/3/5	
Operating noise level	<70dB	
Net weight	130kg	
Wash pump size	0.58kW	
Wash pump capacity	380Ltrs/min	
Wash tank capacity	39Ltrs	
Wash tank heating	4.05kW	
Wash tank temperature	55°C	
Rinse boiler capacity	7.5Ltrs	
Rinse boiler temperature	82°C	
Rinse water consumption at 2 bar	3.25Ltrs	

Mechanical **Specifications**

82 Drain Point & Mains cable

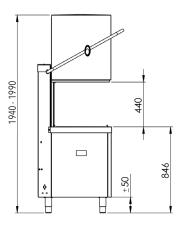








www.classeq.com.au





Dimensions (mm):

Additional Info:

Noise level

Wash water temperature Dish Washer rinse tempurature

630 (W) x 1940 - 1990 open / 1470 - 1520 closed (H) x 720 (D)

55°C

80°C

Under 70dB

Please Note: All dimensions in mm



Telephone: +61 2 9645 3221 Email: sales@winterhalter.com.au Sefton, NSW, 2162



